


W45A



GIESEN° coffee-roasters

info@giesencoffeeroasters.eu





+31 (0)315 68 13 77

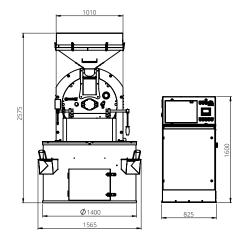
www.giesencoffeeroasters.eu

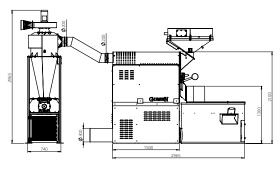
MANUFACTURER OF
HIGH QUALITY
COFFEE ROASTERS



THE **GIESEN** STORY —

With complete devotion, we aim to produce high quality coffee roasters that offer you the possibility to roast beans with more control than any other coffee roaster. By implementing new technology and focusing on developments in the industry, our team take craftsmanship to the next level.





W45A



A complete solution for wholesale production

BEAUTIFULLY ENGINEERED

To ensure a fast, easy and efficient roasting process.

ADVANCED TECHNOLOGY

Plan, repeat and save your roasting profile with our built-in Roast Profile System.

More options included. Free of charge.

≫ CAPACITY

With a capacity of 45 kg per batch/ 180kg/h the roaster is well equipped for industrial purposes.



PRODUCTIVITY

The W45A coffee roaster can be operated completely automatically. The standard working steps are automated to ensure a fast, easy and efficient roasting process. With a green coffee conveyor, the green beans are being poured automatically into the hopper and will subsequently be released into the

roasting drum. After the roast, the roasted coffee beans will be poured into the cooling fan. This fan has a high cooling capacity of 3 minutes to cool down a whole batch of 45 kg coffee beans. At the same time, during the cooling phase, new green beans can be released into the drum for the next roast.

WHAT OUR CLIENTS SAY ABOUT OUR W45A:

"We decided to use a Giesen because the technology employed by their machines is always advancing. I am particularly happy with the shape of the drum, style and heat retention. The Giesen team is always happy to take feedback from industry professionals and apply newly developed technology in order to keep advancing and building better roasters.." - Sasa Sestic

INCLUDED:

ROAST PROFILE TOUCH
REMOTE SUPPORT ROUTER
CYCLONE SLUICE

OPTIONS:

STANDARD BLACK/RVS

ALL RAL COLORS

COMPANY LOGO

BLACK POWDER COATED ROOF

GOLD HAMMERED OR PAINTED ROOF

COMPANY LOGO

TEMP. SENSOR DOUBLE READ OUT

INFRARED SENSOR

CROPSTER ACCESS CODE

DIGITAL BURNER ON HMI DISPLAY

ONE SIDE AUTOMATIC COOL SIEVE